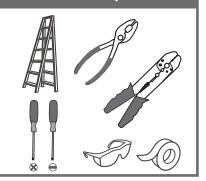


Installation Guide

For Styles NLC8605C, NLC8605BN and NLC8605EK

Tools Required



LightSource



5BULBS REQUIRED BULBS NOTINCLUDED

$oldsymbol{\Delta}$ Warnings and Cautions

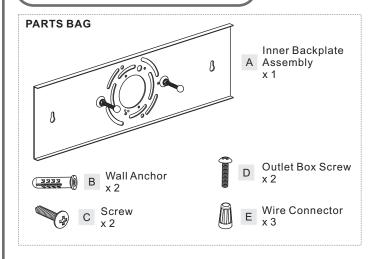
Turn off the electricity at the circuit breaker before installation. Consult a licensed electrician if in doubt about installation.

Turn off power to the fixture and allow the bulbs to cool before replacing.

Package Contents

Preparation: Identify and inspect all parts before beginning the installation.

Missing or damaged parts? Contact your original place of purchase.



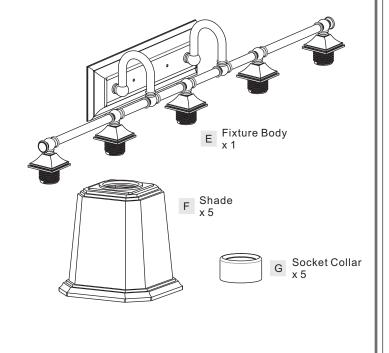


Table of Contents

